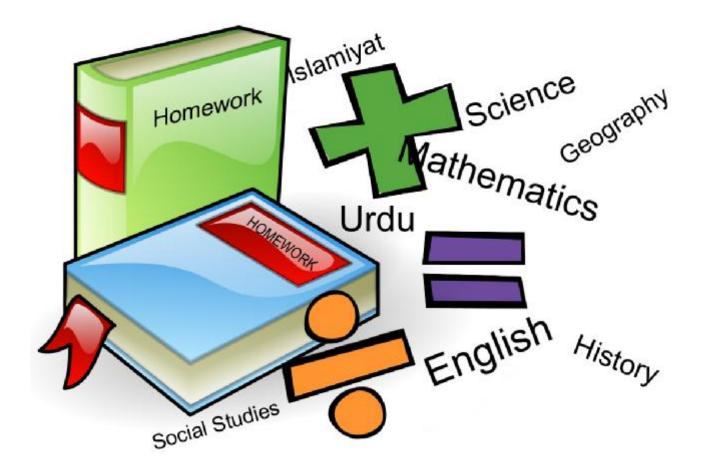

<u>LEARN & HAVE FUN DURING</u> <u>THE HOLIDAYS</u> <u>CLASS-VII</u> <u>WARM REGION</u> <u>SESSION 2019-20</u>





ARMY PUBLIC SCHOOLS AND COLLEGES SYSTEM SECRETARIAT

Army Public Schools & Colleges System

Instructions for Learning & Having Fun During the Holidays

- All assignments have been carefully planned in such a way that students continue the learning process during the holidays, using a variety of interesting activities.
- Students must to bring back their charts / posters and other projects to school after the holidays.
- Parents are required to explain each homework to the child. However, the activities / projects, creative work, book reports, essays and sentences must be the *work of the child*. Parental help and guidance is to be provided only where indicated / needed.
- Students should use loose sheets to do these assignments / activities except where indicated otherwise.
- The syllabus covered so far during the 1st Term should be revised thoroughly during summer holidays.
- Students should make their own scrap book where needed.

بدايات

- ا۔ تعطیلات کے لیے تبحویز کر دہ کام اس بات کو مدّ نظر رکھتے ہوئے تر تیب دیا گیاہے کہ طلباء تعطیلات میں بھی مختلف دلچیپ سر گرمیاں کے ذریعے اپنے سکھنے کے عمل کو جاری رکھ سکیں۔
- ۲۔ اسانذہ کے لیے ضروری ہے کہ وہ اپنی متعلقہ جماعتوں میں دیے گئے ہوم ورک کا بغور مطالعہ کریں اور طلباء/والدین کو رہنمائی فراہم کریں۔
 - س سطلباء سے توقع کی جاتی ہے کہ وہ چھٹیوں کے کام سے متعلق تمام چیزیں، تحریر می کام اور دیگر دیے گئے پراجیک سکول ساتھ لائیں۔
- ۳۔ لازم ہے کہ تجویز کردہ تمام سر گرمیاں /پراجیکٹس صرف طلباء کی ذاتی کاوش ظاہر کریں۔ والدین مدد اور رہنمائی صرف وہاں پر فراہم کریں جہاں اس کاذ کر کیا گیاہو۔
 - ۵ جہاں کوئی تجویز کر دہ فلم/کتاب دستیاب نہ ہو تواخلا قیات پر مبنی کوئی اور دلچ سپ و موزوں فلم /کتاب تجویز کی جائے۔
- ۲۔ ہر قشم کا تخلیقی کام (تبصرہ نگاری، مضامین، جہلے) طلباءخود کریں، کیونکہ یہ کام صرف بچوں کی تخلیقی صلاحیتیں اُجا گر کرنے کے لیے دیاجارہا
 - ے۔ سمسی قشم کا تخلیقی کام یاد نہیں کیا جائے گا۔

-4

- ۸۔ سطلباءے لیے لازم ہے کہ وہ ہر ہفتے کسی بھی اخبار، رسالے پاکتاب وغیر ہ میں سے خوشخطی کے دوصفحات تحریر کریں۔
 - ۹۔ اپریل۱۹۰،۲ء سے مئی ۱۹۰،۲ء تک پڑھے گئے سلیبس کا چھٹیوں میں اچھی طرح اعادہ کیا جائے۔

Book Review Proforma For Class VII / Pre O Level & VIII

English:

1)

SUGGESTED READING / BOOK LIST

- The Wizard of Oz
- Five Children and It •
- Alice in The Wonderland
- The Prince and the Pauper

During the holidays, students may read other novels / stories by the author of the novel prescribed in the literature syllabus of their respective class. The internet is a useful resource to tap information on other works by the same author.

Title:

Author:

Genre:

What genre is your story? (Choose from the list given below)

- Adventure
- Classic
- Crime / Detective story
 Science fiction
- Fairy tale
- Fantasy • Horror and suspense • Short story

• Mystery

• Play

- Did you find the story/novel interesting?
- 2) Is it a funny / adventurous / informative story/novel?
- 3) How many characters are there?
- 4) Who is the main character? Do you like him / her? If so, why?
- 5) Narrate the interesting events in the story/novel.
- Who is your favourite character in the story? Write a few lines about him 6) / her.

Or

Summarize the story in (110-120 words)

7) How long did you take to read the book?

Note: Complete the attached Book Review Proforma and the Bookmark (READ Program).

- ضرب المثل كهاني ۲ (فيروز سنز)
 - قدیم یونان کی دیومالائیں ستاروں کی کہانیاں (فیروز سنز)
 - بچوں کے ڈرامے مصنف امتیاز علی تاج (آسفر ڈ)

دی گئی فہرست میں سے یا پنی پسند کی کوئی کہانی منتخب کر کے پڑھیں اور آخر میں دیا گیا تنصرہ نگاری کافار م پُر کریں

- ا۔ کتاب کے مرکزی اور اہم ثانوی کر دار کون کون سے ہیں۔ان کا ظاہر می حلیہ اور ہیئت کیا ہے ؟اور انہیں کیا پند ہے ؟
 - ۲۔ مرکزی کردار کے بارے میں اپنے الفاظ میں ایک پیرا گراف تحریر کریں۔
 - س کتاب/کہانی میں ہے کوئی دلچیپ واقعہ تحریر کیچے۔
- ۳۔ کتاب پر تبصرہ سیجیے (350-300 الفاظ) اور بتائے کہ کتاب کس بارے میں ہے؟ آپ کی اس کے متعلق کیارائے ہے۔ کیاآپ اس لطف اندوز ہوئے؟ کہانی کا خلاصہ (140-120 الفاظ) میں کھیے۔
 - ۵۔ کیاآپ اسی نوعیت کی اور کہانیاں پر کتابیں پڑ ھناپیند کرتے /کرتی ہیں؟ کیوں؟
 - ۲۔ اگرآپ اس کہانی میں تبدیلی کرناچاہتے ہیں تووہ کیا ہو گی؟

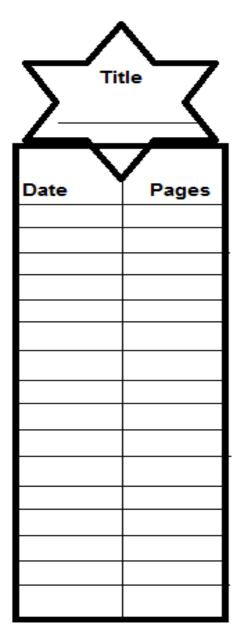
حکایاتِ گلستانِ سعدی(فیروز سنز)

تىن انارى

READ PROGRAM

Instructions:

- During summer holidays read three to four titles
- Read the books for 10-20 minutes daily
- Design a book mark (sample is attached)
- Mention title, date and pages read on the Reading Log
- Reading Log for each book read will be submitted to the respective English and Urdu teacher after summer break



<u>Learn & Have Fun During the Holidays</u> <u>Class – VII (Session 2019 – 2020)</u>

Project Work: Pakistaniat Handicrafts of Pakistan

Make posters / models / replicas depicting some of the handicrafts of Pakistan. Give brief information about where these are made discuss the colours and materials. Your project will be displayed in school after the summer holidays.

English

- Imagine you had gone to sleep. When you woke up in the morning, you were either Spiderman, Superman or Batman. Write an account based on the following:-
 - → What did you do in this situation?
 - → What was the reaction of your family members?
 - → Write about all your adventures.

(Word limit: 150-175 words)

- → How did you feel when you woke up?
- → Remember to write in paragraphs.
- Read interesting articles / stories from the children's magazine. Write a short review (100-150 words), describing the topic / subject matter of the story / article and explain what you found interesting about the story / article.
- Write a diary entry for one week, try to make the entries brief and interesting.
 Date your diary.
- 4. Read classic novels from the suggested Booklist and write Book Reports.
- Students are to read first two Extended Reading Selection pages provided at the end of English Ahead Student Book 2. This is for pleasure reading only. Students to read 'Hans in Luck' and 'The Adventures of Tom Sawyer'.

Mathematics

New Syllabus Mathematics Book 1 (7th Edition).

1. Chapter # 6: Fractions and Linear Graphs

Textbook pgs 144-145 Ex 6A Qs 1-6 (selected questions)

Textbook pg 148 Ex 6B Qs 1-4 (selected questions) Textbook pgs 149-153 Ex 6C Qs 1-3 (selected questions) Textbook pgs 212-213 Ex 9A Qs 1-7 (selected questions) Textbook pg 217 Ex 9B Qs 1-5 (selected questions) Textbook pg 220 Ex 9C Qs 1-5 (selected questions) Textbook pg 227 Ex 9D Qs 1-5 (selected questions)

2. Project: **Designing a play ground**

Your school needs a new playground. You have been assigned to do the job. The length of your playground is 41 feet and the width of the playground is 25 feet. You must design the best playground possible to fit in this space. Your ground can have many different equipments in it. Use graph paper to draw what your playground will look like.

Each box will represent space on the ground that is one foot long and one foot wide (one square foot).

You should consider including monkey bars, slides, sandboxes tables, swings, climbing frames and some plane patches too. You may ask your parents/siblings to help you.

3. Research how speed, distance and time are related. Use the internet and display your finding on a scrap book.

Science

- 1. Solve Q. 3 from Test Yourself pgs 22 & 32 'Science Fact File-2'.
- Count the number of ways in which you can reduce energy waste (especially electrical energy). Write a note on 'Can load shedding be reduced if each one of us acts on the number of ways we have counted to reduce energy loss?' (Hint: read the template that is attached to your electricity bill)
- Research on endangered animals in Pakistan:
 Find out what species of animals in Pakistan are endangered. Research how they became endangered and how human can protect them.
 Write a newspaper report including the above and suggest ways to promote initiatives that will help protect the endangered species.

Geography & History

- 1. Select a civilization from the past, collect related information & pictures. Paste on a chart, draw a time-line indicating important events at the bottom of the chart.
- 2. Read the biography of any historical figure (world-wide) and collect pictures of him / her and then make a booklet about the personality which can be kept in the class as a reference material.
- 3. Locate five major countries on a world map, try to collect pictures of those countries & paste them on the scrap book with the relevant information.

