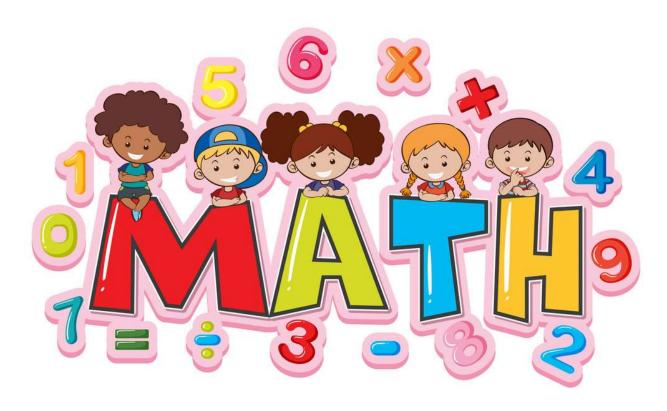




Class:Prep

# <u>MATH</u>

# Summer Task 2020



**Student Name:** 

**Section:** 






Class:Prep


WEEK 1

Count the pictures and circle the correct number.




















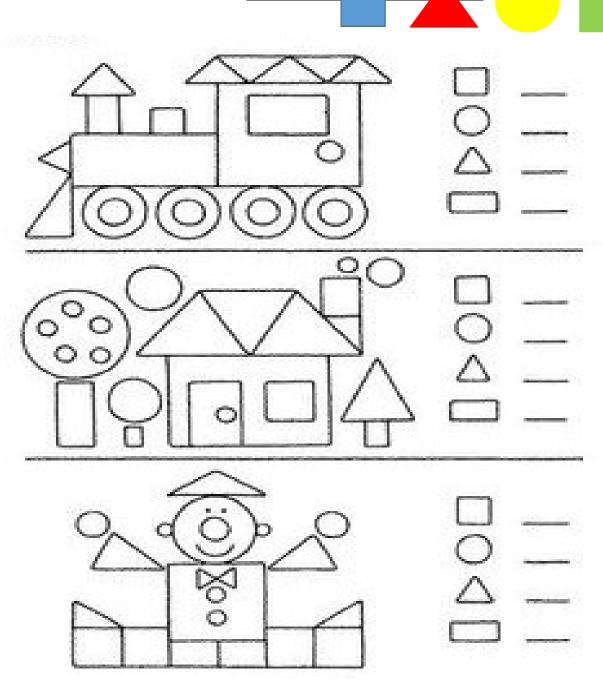


Class:Prep

#### WEEK 2

• Count and write the number of each shape

• Color the shape as mentined:







Class:Prep







Class:Prep

Circle the grou	p that has more.
	A A A





Class:Prep

WEEK 2

## More or less

(Age

Count the number of objects and circle the lowest group.







Class:Prep

#### WEEK 2

#### **Greater Than - Numbers**

Circle the number in each set that is greater.

5	3	9	5
4	7	3	6
8	10	2	7
1	2	8	4

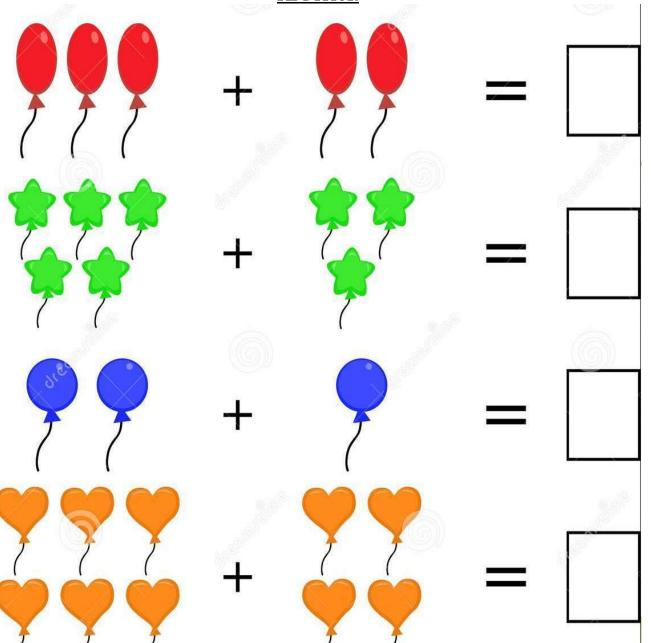




Islamabad

Class:Prep










Class:Prep

zer	O	22.5	ero	<b>≥</b> ₹	er	,O
rite the	word	/_			N,	1 ~
A	58	Raink	ow Wr	tte A	5%	
					× ~~	
Same of the Same		1/-1	3	hange of the man		
Z(E	78	0	j	ZE	3/5	(0)
		(O)	8	Z(€	31%	(0)
		and	zero	Z(€ me	ء بالج	the
d the v	vord:	E5038			3335	2835
d the v	vord:	and	zero	me	3335	the
d the v zero see was ake th	vord: as in zero	and but	zero can	me zero	I #	the to
zero see	vord: as in zero	and but	zero can	me zero	I #	the to
d the v zero see was ake th	vord: as in zero	and but	zero can	me zero	I #	the to





Class:Prep







Class:Prep

WEEK 2


## More and Fewer


Color the box that has **more** stars.






Color the box that has fewer hearts.



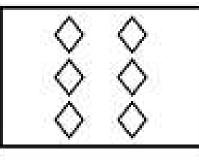



Color the box that has **more** smiles.





Color the box that has **fewer** diamonds.










Class:Prep

#### WEEK 2

Draw a line from each shape on the left to the matching shape on the right side of the page.







Class:Prep

WEEK 1

## Let's Practice Subtraction!

Count the pictures and subtract.


1 2 3 4 5 6 7 8 9 10





Class:Prep

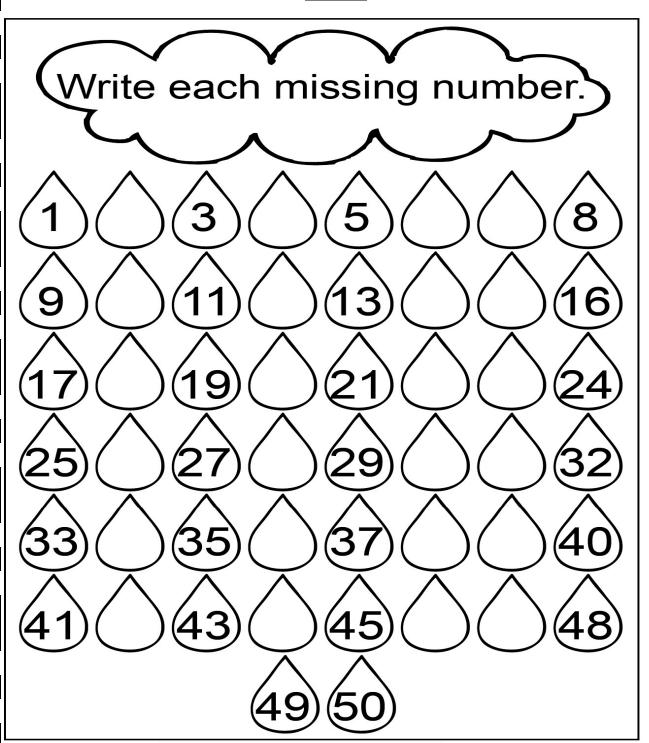
Join DOT to DOT, Guess and color the picture








Class:Prep







Class:Prep







Class:Prep

#### WEEK 1

#### WRITE THE NUMBER WORDS 50 – 54

5	0	5	1	5	2	5	3	5	4





Class:Prep

#### WEEK 3

#### WRITE THE NUMBER WORDS 55 – 59

5	5	5	6	5	7	5	8	5	9





Class:Prep

WEEK 3

## Two by Two

Learn to identify the number two.

Trace the number	r two.					
	)	)	)			
Can you write it by	y yourself?					
Mas we w	238					
Now trace the wo	rd two.					
two	)	WC	)	WC	<u> </u>	W0
Write it by yourse	e.					
Circle two frogs.						
0-0	,		0-0			-0
9	bo	9		6	d	
4	- 0	mQ **	7	- 0	-Q	
	9	0		9	7	
	ALC: NO.	-		A. P.	-11-	